F00VC01323 Injector Valve Assembly Technical File



F00VC01323 Injector Valve Assembly Technical File

1.6.F00VC01323 Injector Valve Assembly's Packing List 2.F00VC01323 Injector Valve Assembly Technical Support 4.F00VC01323 Valve Assembly's Storage Standard 10 5.2. Sales-men's Contact Information 11

F00VC01323 Injector Valve Assembly Technical File

1. F00VC01323 Injector Valve Assembly's Introduction

and the

1.1.F00VC01323 Injector Valve Assembly's Basic Information

and ^{see T} itle	China	n made b	rand nev	v fuel inje	ector valv	e assem	bly FOOV	C01323	an an		
SKU	1		2	G1L10F00VC01323/L10000B2BC01323							
1	100	100	1200	100	100	100	20	all.	100	1000	100

AN P

at the at the at the

- 23.37

Repu

13⁰

1.2.F00VC01323 Injector Valve Assembly's Application Information for Injectors (1) F00VC01323 Injector Valve Assembly's Car Model Matching Information

No.

dillo

	1921 - 1921	- 1994 - 1994 - 1994 - 1994 - 1994 - 1994 - 1994 - 1994 - 1994 - 1994 - 1994 - 1994 - 1994 - 1994 - 1994 - 199	98.1	98.0 98.0	50.1	-391 - 391 -		987
Injector Part	Car	OE Number	OE	OE				
Number	Number	OF MULLOEL	Number	Number				
\$1°	MERCE	640 070 06	640 070	A 640 070	A 640 070	Sur Su	35	100
0 445 110 166	DES-BENZ	87	07_87	07 87	06_87		<i></i>	1
0 445 110 166 (***	SMART	640 070 07 87	Sterney .	Shrung Shr	Shire Stranger	240,000, 240	and strand	53 ⁹⁵
0 445 110 167	MERCE DES-BENZ	640 070 06 87	640 070 07 87	A 640 070 07 87	A 640 070 06 87	States and	SPACE SPREED	
0 445 110 167	SMART	640 070 07 87	and wat	all as	at at	_	15 15	<u></u>
-537-4	State - State	$-g l^{pr} = g l^{pr}$	Store .	-31°	S100	sin sin		$\otimes X^{\alpha}$

 $\otimes^{\mathbb{N}}$ $\otimes^{\mathbb{N}}$

Mob/Whatsapp: +86 13410541523 Email : <u>ruby@shumatt.com</u> © 2022 Shenzhen Shumatt Technology Co., Ltd

SHUMATT

Shenzhen Shumatt Technology Co., Ltd

 ${\rm se}^{(i)}$

all i

282055

(2) F00VC01323 Injector Valve Assembly's Application for Injectors' Part Number

Injector Series	Injector Part Number	System Pressure	Re- manufactured Part Number	System Pressure	Universal Number	System Pressure	Universal Number	System Pressure	Universal Number
CRI2.1 (1600 BAR)	0 445 110 166	1600	0 986 435 117	1600	SUNDER STAN	Strand Contract	Sterner Sterner	a de la calencia de l	
	A MARTIN	a marine a mi	0 986 435 118	1600	1 ANDRES AN	antianti	A DATE A DATE		
CRI2.1 (1600 BAR)	0 445 110 167	1600	0 986 435 117	1600	0 445 110 166	1600		\$87°	
	Station .	Strand Stran	0 986 435 118	1600	Strugger Story	and a starting	Straw Straw	38	



STATIST SPLEEDIT Mob/Whatsapp: +86 13410541523 Tel: +8675523215133 Email : ruby@shumatt.com $\mathcal{G}^{(i)}$ Website : www.shumatt.com © 2022 Shenzhen Shumatt Technology Co., Ltd ALTER C 1780000 TRANSFE. 4390⁵⁶⁷ ANTONIA . CAL REAL PROPERTY 3 / 12 S.R. MART

SHUMATT Shenzhen Shumatt Technology Co., Ltd

(3) F00VC01323 Injector Assembly Part Number Common Writing

F00VC01323, F00VC01323, F00VC01323, F00VC01323, F00VC01323, F00VC01323, F00VC01 323, FOOVC01 323, F 00V C01323, F 00V C01323, F 00VC01323, F 00VC01323, F 00V C01323, FOOV C01323

120 100 cth. 1.3.F00VC01323 Injector Valve Assembly's Specifications and Dimensions Parameters Valve Assembly Size: 13 cm*2 cm *2 cm

Valve Assembly Box Size: 14 cm *3 cm *3 cm

Valve Assembly Packing Size: 31 cm *12 cm

 $\sim 10^{201}$

Valve Assembly Net Weight: 0.03kg

Valve Assembly Gross Weight: 0.03kg

Valve Assembly Quality: China Made Brand New Injector Valve Assembly

Valve Assembly MOQ: 4 PCS

3.50 A.S.S. 2.000.17 1.4.F00VC01323 Injector Valve Assembly's Quality Control

(1) Valve Assembly Testing

All parts of the injector valve assembly are subjected to precision testing, high temperature testing, low temperature testing, withstand pressure testing, leakage testing, durability testing, and various working conditions testing.

(2) Injector Valve Assembly Inspection

The factory inspection of the injector valve assembly is undergone full inspection, random inspection, and batch inspection three inspections. Different brands of test benches are used to test the same injector valve assembly for a total of no less than three times for factory inspection, and the fuel injector installation testing environment are progressed in dust-free workshop.

(3) Injector Valve Assembly Installation

and the When matching the valve cap and valve steam, Shumatt strictly complies with the standard of valve cap and valve stem clearance technical indicators to ensure that each valve assembly meets the factory standards SPACEST and use standards. $S^{h,p}$ $-S_{1,00}$


 $g_{ij}^{(m)}$

19 C -

£1.

1.5.F00VC01323 Injector Valve Assembly's Customized Service

(1) Valve Assembly's Customized Service: Meet the customized needs of OEM manufacturers for shell lettering, logo engraving, injector internal packaging, injector external packaging and labels customized, etc.



Shenzhen Shumatt Technology Co., Ltd UMATT



(2) Valve Assembly's Customized Service Requirements:

Customized valve assembly box are no less than 100 pieces.

Customized valve assembly groove no less than 100 pieces.

The purchased of customized valve assembly are no less than 1000 pieces.

The purchased of customized valve cap engraving contents are no less than 1000 pieces.

The purchased of customized valve colors are no less than between 1000 -10000 pieces.

Customized products involve the need of specify logo, the OEM manufacturer needs to provide trademark authorization and the sample of logo image file.

A Once the customized injector valve assembly is sold, it can not be returned or exchanged if there is no 33.50 quality problems.

1.6.F00VC01323 Injector Valve Assembly's Packing List

	Assembly's spare parts list	ST - ST - ST	- 1977 - 1977 - 1977 - 1977
Serial Number	1	2	3
strong, str		Sthatter Sthat	
Image State	Strainett	218.27 Star	
Name	Injector Valve Assembly	Valve Assembly Anti-rust Paper	Valve Assembly Box (Square is optional)
Description	Valve Assembly Part Number F00VC01323	Prevent the valve assembly from rusting	Protect the valve assembly from being damaged by colliding
Serial Number	4	5	200 - 200 - 200 - 200
36	1.21 A A 23		
SAUNA SAU			
Image	Valve Assembly Box (Cylindrical is optional)	VCI Anti-rust Bag	ST SARAT SAANT SARAT SA

Minors are prohibited from using the injector valve assembly, valve assembly anti-rust paper, valve assembly box, and VCI anti-rust bag to avoid personal injury.

A The valve assembly box is recyclable and can be reused.

VCI anti-rust bag is non-degradable material, please dispose of it properly after use.

1.7.F00VC01323 Injector Valve Assembly's Warranty Instructions

(1) . Valve Assembly Warranty Conditions and Instructions

It is necessary to provide pictures, videos, or test reports detected by the injector valve assembly

Shenzhen Shumatt Technology Co., Ltd

inspection equipment when the valve assembly is abnormal during use as evidence to feed back to the salesman.

Abnormal conditions are properly explained such as: 1. Smoke, 2. Engine shake, 3. Difficulty starting the engine, 4. Engine noise, 5. oil leakage etc.

d Ó I 16 (2) . Valve Assembly Warranty Coverage

10%

519300 Within 15 days after customer receives the F00VC01323 injector valve assembly, if there is a performance failure and the product has no appearance damage, customer can choose to replace it or repair Share -- 19¹⁰ - 19¹⁰

If the F00VC01323 injector valve assembly has performance problems during the warranty period (3 months), and it is confirmed that it is product's problems after testing, you can contact our salesmen to replace the same model or a reworked product with the same performance for free;

If the injector house has obvious scratches, it can only be repaired and it will be returned as it is if the product is confirmed to be fault-free.

(3) . Injector Valve Assembly Out of Warranty Coverage

The warranty period has expired.

ALE STATE WERE C 1,1000 Injector valve assembly failure caused by high temperature, high pressure, humidity, rain and snow, saline-alkali land, earthquake, and used in abnormal environment.

Injector valve assembly damage caused by man-made reasons (throwing, strong magnetic field magnetization, set fire).

Injector valve assembly failure or injector damage caused by non-injector design, technology, manufacturing, quality and other issues.

Injector valve assembly failure due to system pressure exceeding system approved pressure.

Injector valve assembly failure caused by system voltage exceeding approved voltage.

Injector valve assembly failure caused by impurities (water, lead, aluminum powder, iron powder, sulfide) in the system fuel exceeding the standard requirements.

Injector valve assembly failure caused by not installing according to the tightening torque specified in - 334.⁰⁰⁹ the vehicle engine maintenance manual (the tightening torque is too large or too small).

Injector valve assembly failure caused by not following the installation angle specified in the injector the the all maintenance manual. all h 100

Injector valve assembly failure caused by not following the cleaning requirements specified in the injector maintenance manual.

Injector valve assembly failure caused by failure to replace consumable parts as specified in the injector maintenance manual.

47 ° 35 N $\varphi_{i}^{(k)}$ 1.8.F00VC01323 Injector Valve Assembly's Manufacturer

Injector Valve Assembly's Manufacturer: Shenzhen Shumatt Technology Co., Ltd

The The The The The The The 2.F00VC01323 Injector Valve Assembly Technical Support

2.1.F00VC01323 Injector Valve Assembly's Installation Precautions

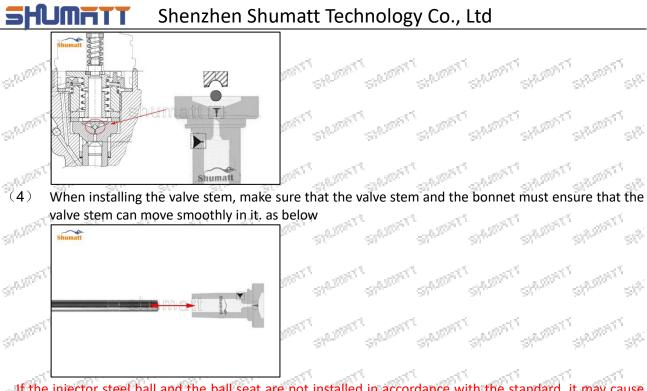
Page 1 (1) Clean the injector valve assembly in an ultrasonic cleaner for 3-5 minutes before installation, so as to make the stains, dust, rust-proof oil oxides, paraffin base, naphthenic base, intermediate base, salt,

lead naphthenate, zinc naphthenate, sodium petroleum sulfonate, barium petroleum sulfonate, calcium petroleum sulfonate, tallow diamine trioleate, rosin amine on the surface of the valve assembly fall off.

(2) Use compressed air to clean the cleaning fluid attached to the surface of the valve assembly after cleaning, and clean it up to the standard of use, as below

When installing the valve stem, make sure that the valve stem and the bonnet must ensure that the (3) 1.00 . 199⁹⁴ valve stem can move smoothly in it. as below

Mob/Whatsapp: +86 13410541523 Email : ruby@shumatt.com © 2022 Shenzhen Shumatt Technology Co., Ltd




If the injector steel ball and the ball seat are not installed in accordance with the standard, it may cause serious damage to the injector valve assembly

2.2.F00VC01323 Injector Valve Assembly Replacement Conditions

(1) Valve Cap

Under the microscope, magnify 20 times to check that the oil inlet hole of the valve cap and the oil return hole of the bonnet are not worn, grooved, scratched, damaged, rusted or dented.



▲ The side inlet hole is blocked causing the injector to establish the pressure chamber and the injector to function normally

Mob/Whatsapp: +86 13410541523 Email : <u>ruby@shumatt.com</u> © 2022 Shenzhen Shumatt Technology Co., Ltd Tel: +8675523215133 Website : www.shumatt.com

Shenzhen Shumatt Technology Co., Ltd MATT

Wear of the cap cavity can cause the injector to work properly when the injector is badly delayed.

(2) Valve Rod

Microscope amplification 20 times, check the valve rod for wear, not smooth surface color, rust

sti			NT STREET	3/034	514/00		-	
SE W	he valve stem is needs to be i	100 C		lve stem surface i colorless, and it n			stem is rusty o be replace	
	The The	and in	Bar Ba	replaced	and and	the set	all is	120

The excessive clearance between the stem wear and the housing and between the cap causes an injector delay

A The valve stem lag will cause the injector to start the solenoid to start, and the oil needle can not return quickly after the nozzle is opened $\leq t^{0,2}$ ્લાય

Check the injector components before replacing the injector valve assembly according following the injector service manual to avoid further damage to the injector valve assembly.

2.3.F00VC01323 Valve assembly Technical Support Obtaining Methods

(1) Valve Assembly Technical File, visit http://shumatt.com to get the technical File (2) Injector Technical Videos

Facebook: Visit https://www.facebook.com/hison.li constantly follow can get more information. YouTube: https://www.youtube.com/channel/UCByvYBx7VjV_mAfxh_Hu-aw to get the technical videos, constantly follow can get more information.

Shumatt: Visit <u>http://shumatt.com</u> to get the technical videos.

(3) Valve Assembly Information Query Software

TruckBook Parts EPC APP, Android/Apple App Store download and install, visit http://shumatt.com to get the download and installation tutorial c^{2} .

(4) Search The valve assembly test data through TruckBook Parts EPC APP.

18 C -

18 M

58 C

3.F00VC01323 Valve Assembly's Purchase and Delivery.

3.1.F00VC01323 Valve Assembly Purchase Payment Terms

1 S -

Payment Terms: T/T, PayPal, Alipay, WeChat Please contact our salesmen for specific payment information.

45 C -3.2.F00VC01323 Valve assembly's Main Sales Market.

Valve assembly main sales markets: Asia, Europe, North America, South America, Africa etc.

5 3.3.F00VC01323 Valve assembly's Declaration Requirements

15

Shumatt can assist customers to provide the following documents for import customs clearance: contract, invoice, packing list, bill of lading, insurance policy, certificate of origin, etc. -33 - Stop

3.4.F00VC01323 Valve Assembly's Shipping Ways

Destination in China areas: SF Express, Debon Express, the corresponding logistics company can be Share 39.50 provided according to customer requirements in special cases. Destinations out of China's areas: DHL, UPS, FedEx, TNT air, ocean or other shipping methods required

- 188 C

by customers.

100

3.5.F00VC01323 Valve Assembly's Lead Time

Shenzhen Shumatt Technology Co., Ltd UMATT

Lead time: Send out within 3 – 7 working days after receiving payment (Except for special products and special cases) SPECTRONY RUDBER STATEST STATEST STATEST ~~3⁹⁹

- 25

3.6.F00VC01323 Valve Assembly's Logistics Time for Destination Out of China's Areas $\mathcal{A} = \{ i \}$

DH	L Logistics	Time:	15	

Country or Region of Departure	Hong Kong, China	Other Countries or Regions of Asia	Australia and New Zealand	Europe	America	Other Countries
China's Mainland	7 Days	7 Days	8 Days	8 Days	8-12 Days	7-10 Days

UPS Logistics Time: Country or Region of Departure: China's Mainland

Country of Destination	Estimated Arrival Time	Country of Destination	Estimated Arrival Time	Country of Destination	Estimated Arrival Time
Japan	3 Days	UK	5-7 Days	Egypt	5-7 Days
Turkey	5-7 Days	Singapore	3 Days	Switzerland	5-7 Days
Bahrain	5-7 Days	Latvia	7-10 Days	New Zealand	7-10 Days
Sri Lanka	5-7 Days	Thailand	3 Days	Austria	5-7 Days
Romania	5-7 Days	Vietnam	3-5 Days	Estonia	5-7 Days
Malaysia	3-5 Days	strael strael	5-7 Days	Mexico	7-10 Days
France	5-7 Days	America	5-7 Days	United Arab Emirates	5-7 Days
Italy	5-7 Days	Netherlands	5-7 Days	Bengal	7-10 Days
Lebanon	5-7 Days	Philippine	3-5 Days	Greece	7-10 Days
South Korea	3 Days	Spain	5-7 Days	Myanmar	5-7 Days
Canada	5-7 Days	Germany	5-7 Days	Saudi Arabia	7-10 Days
Portugal	5-7 Days	Australia	5-7 Days	South Africa	7-10 Days
Denmark	5-7 Days	Belgium	5-7 Days	Ukraine	7-10 Days
India	7-10 Days	Qatar	7-10 Days	Poland	5-7 Days
Indonesia	3-5 Days	Morocco	7-10 Days	Pakistan	7-10 Days
Kuwait	7-10 Days	Ar. Ar. A	. 9n.	30. 30. 30.	300

The logistics time is for reference only, subjects are according to the actual arrival. Strates and a state of the second states and the - 3A,50

3.7.F00VC01323 Valve Assembly's Packing

Domestic express packaging: Usually wrapped in waterproof scotch tape, such as picture No.2. International express packaging : Wrapped with waterproof yellow tape After wrapping the black protective film, such as picture No. 3.

Pallet Shipping: Use fumigation free and recycling trays that meet export requirements, and use white wrapping protective film to wrap and bind with cable ties for the outside, such as picture No. 4, Also, the products can be packaged according to customers' requirements. - 13.00 m

Star The needed of the start start - start • The packing tray is made of plastic and can be recycled.

A Transparent tape, yellow tape, black wrapping protective film, white wrapping protective film are nondegradable materials, please dispose of them properly.


Minors are prohibited from using transparent tape, yellow tape, black wrapping protective film, and white wrapping protective film to avoid personal injury.

THE THE THE THE THE THE THE THE THE

Shenzhen Shumatt Technology Co., Ltd







Pic No.1 **Domestic express packaging:** Wrapped by Transparent tape







Pic No.3

 $\mathcal{A} = \{ f_i \}_{i \in \mathcal{I}}$

Pallet Shipping: Use pallet that meet export requirements, and use white wrapping protective film to wrap and bind with cable ties

4.F00VC01323 Valve Assembly's Storage Standard

(1) Choose a suitable storage place

100

The warehouse and cargo yard where the fuel injector is stored should be kept clean and dry, and away from the factory buildings that generate harmful gases and dust; do not mix with acid, alkali, salt and other substances; the storage place should have a good drainage system; the cargo yard should be flattened with gravel or furnace ash etc. to enhance the water permeability of the surface layer to keep the reservoir area dry.

(2) Strict requirements of warehousing

Strict inspections should be carried out when the fuel injectors are put into storage, the surface cleaning work should be done well to remove water traces, oil stains, ash and other dirt, remove the rust and do antirust treatment in time. Packaged injectors must be protected from damage.

(3) Keep the warehouse dry and preventing moisture

The relative humidity is usually below 70% for the fuel injectors placed in the room, and the corrosion of the fuel injectors is significantly reduced.

Injectors must be stored in the warehouse, and they are forbidden to store in the same warehouse with commodities with high water content.

(4) Stack Properly

After the injector is exposed to rain, the corrosion rate will increase significantly. The purpose of sealing

Mob/Whatsapp: +86 13410541523 Email : <u>ruby@shumatt.com</u> © 2022 Shenzhen Shumatt Technology Co., Ltd

Shenzhen Shumatt Technology Co., Ltd

is to isolate the injector from rainwater and humid air, so the warehouse window should be checked in time to avoid rainwater entering the warehouse

If the fuel injector package is damaged, it should be repaired or replaced; when the package is damp, the packaging material should be dried; if the original anti-corrosion and oil applied at the factory is found to be damaged or dried up, it should be cleaned and re-applied oil in time.

It is forbidden to leave the injector exposed in the air for a long time.

It is forbidden to store acid, alkali, salt and other substances together with the injector.

The unpacked fuel injector must be rust-proof during secondary storage.

5. Company Information



Hong Kong Office: Jianfa Street Industrial Zone, Tuen Mun, New Territories, Hong Kong, China

After-sales Service Address: Please contact our salesmen to obtain and provide the corresponding product maintenance reasons (Reference: <u>1.7.F00VC01323 Injector Valve Assembly's Warranty Instructions</u>)

5.2. Sa	ales-men's Contact	Information	91. 91. 91.	SV., SV.,	84°, 84°,
No.	Name	WeChat/ WhatsApp	Email	Facebook	YouTube
1.08	Ruby	+86-13410541523	ruby@shumatt.com	Hison Li	Hison Li

Mob/Whatsapp: +86 13410541523 Email : <u>ruby@shumatt.com</u> © 2022 Shenzhen Shumatt Technology Co., Ltd

2	lvy	+86-18025309821	sales@shumatt.com	Ivy Shumatt	Shumatt IVY
3	Rebecca	+86-18025349821	sales01@shumatt.com	Rebecca SHUMATT	SHUMATT Rebecca
4	Janny	+86-18028749821	sales02@shumatt.com	Janny shumatt	Janny Shumatt
5	Sam	+86-13316859821	Sales8@shumatt.com	Shumatt Sam	Sam Shumatt
6	Natalie	+86- 18938945856	sales15@shumatt.com	Shumatt Natalie	Lin Natalie
7	Ada	+86-1342286353	sales5@shumatt.com	Shumatt Ada	Ada Shumatt
8	Hison Li	+86-18318811871	web@shumatt.com	Hison Li	Hison Li
9	Mecca	+86-18938948618	sales11@shumatt.com	Shumatt Mecca	Shumatt Mecca
10	Eric	+86 18319033618	sales3@shumatt.com	1	1 1
11 60	Wayne (Joaquín en español)	+86-13316959821	wayne@shumatt.com	shumattwayne	Wayne Shumatt
12	Sylvia	+86 18312499884	sales6@shumatt.com		

6. Copyright Statement

 $\omega^{(1)}$ The copyright of any contents "FOOVC01323 valve assembly technical file" (including but not limited to parameters, data, text, charts, images, sounds or videos, etc.) provided in "FOOVC01323 Valve assembly Technical File" belong to Shenzhen Shumatt Technology Co., Ltd. Without the prior written permission of Shenzhen Shumatt Technology Co., Ltd., you are not allowed to modify any contents in "FOOVC01323 Valve assembly Technical File" in any way. At the same time, any conditions to spread, re-post, display the contents of "FOOVC01323 Valve assembly Technical File" should indicate that the cited article is from Shenzhen Shumatt Technology Co., Ltd., Any actions failure to follow above conditions to use "FOOVCO1323 Valve assembly Technical File" will violate the "Copyright Law of the People's Republic of China" and other laws and regulations and the provisions of relevant international conventions.

gi^{it} $\otimes^{[0]}$

Mob/Whatsapp: +86 13410541523 Email : ruby@shumatt.com © 2022 Shenzhen Shumatt Technology Co., Ltd